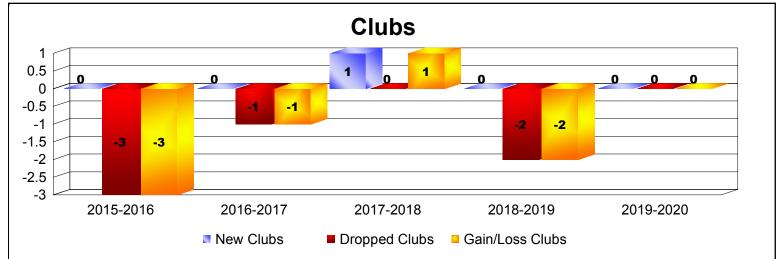
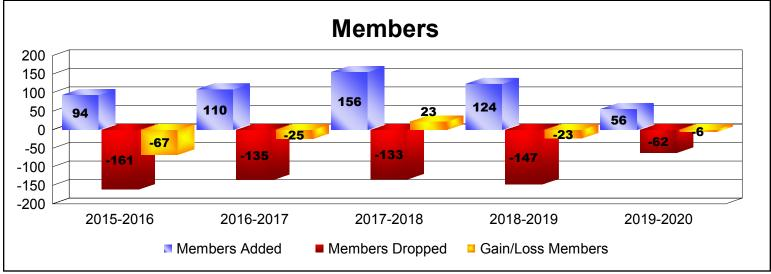
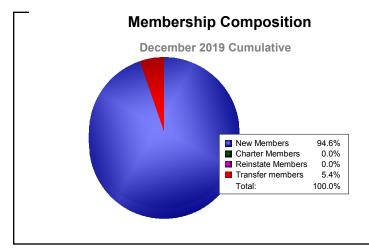
District 9 EC

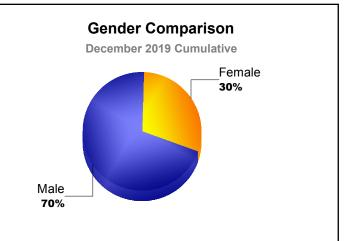
As of December 2019 Cumulative

Year	New Clubs	Dropped Clubs	Gain/ Loss Clubs	New Members	Charter Members	Reinstate Members	Transfer Members	Total Member Added	Total Members Dropped	Gain/ Loss Members
2015-2016	0	-3	-3	84	1	5	4	94	-161	-67
2016-2017	0	-1	-1	98	2	3	7	110	-135	-25
2017-2018	1	0	1	114	31	6	5	156	-133	23
2018-2019	0	-2	-2	98	13	6	7	124	-147	-23
2019-2020	0	0	0	53	0	0	3	56	-62	-6
Average	0	-1	-1	89	9	4	5	108	-128	-20









MBR0065

4:33:46AM